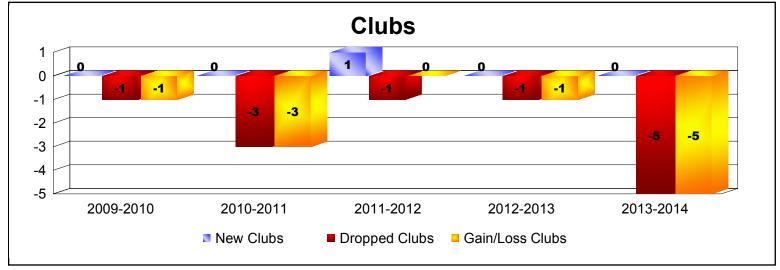
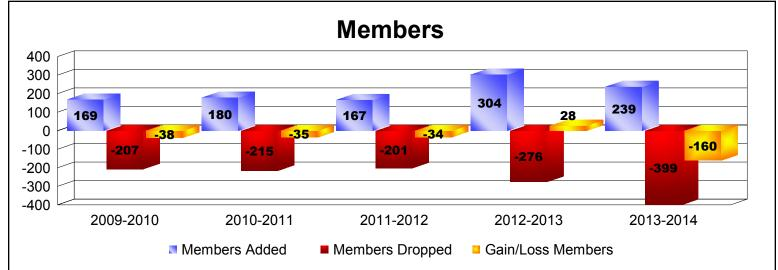
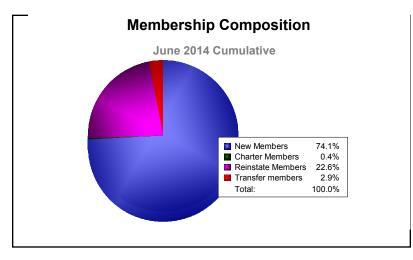
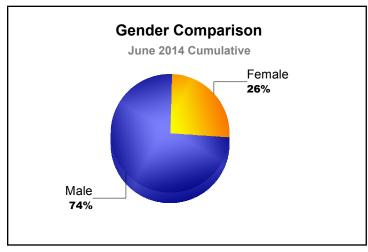
District 2 T1 As of June 2014 Cumulative

Year	New Clubs	Dropped Clubs	Gain/ Loss Clubs	New Members	Charter Members	Reinstate Members	Transfer Members	Total Member Added	Total Members Dropped	Gain/ Loss Members
2009-2010	0	-1	-1	151	0	10	8	169	-207	-38
2010-2011	0	-3	-3	167	0	8	5	180	-215	-35
2011-2012	1	-1	0	127	22	15	3	167	-201	-34
2012-2013	0	-1	-1	260	0	35	9	304	-276	28
2013-2014	0	-5	-5	177	1	54	7	239	-399	-160
Average	0	-2	-2	176	5	24	6	212	-260	-48









MBR0065 Page 1 of 1 9/2/2014 12:28:11PM